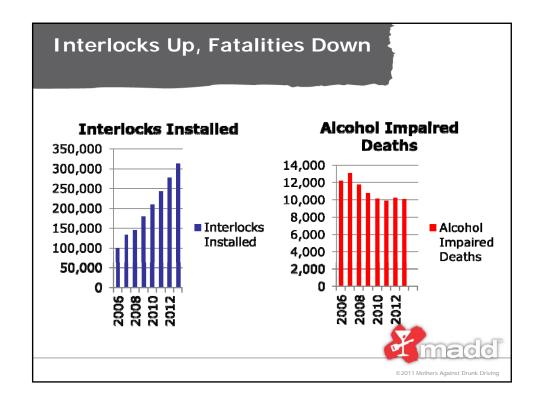


Why All Offender Ignition Interlock Laws?

- Drunk Driving still accounts for one-third of ALL U.S. traffic fatalities (10,076 in 2013, NHTSA)
- 50-75 percent of all convicted drunk drivers will continue to drive on a suspended license.
- Average drunk driver drives 80 times drunk before arrest.
- Over 15 peer reviewed studies, including the Centers for Disease Control, recommends Ignition Interlocks for all convicted Drunk Drivers.
- CDC study showed 70 percent of the public supports all offender interlock laws
- Ignition Interlocks reduce DUI recidivism by 65 percent
- Drunk Driving costs the U.S. \$132 billion per year (PIRE)






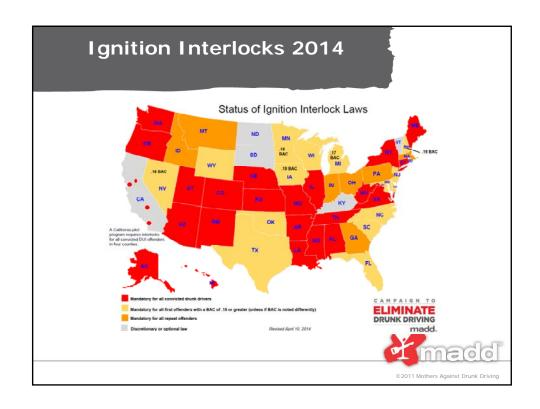
Currently in the States

- 24 states with an all offender ignition interlock law.
 California has a four county pilot program protecting over 14 million people
- Alabama, Mississippi, Delaware, and New Hampshire passed in 2014.
- 15 states are .15 or above. South Carolina passed in 2014.
- All states now use interlocks in one form or another (5 did not in 2006)
- 305,000 interlocks installed nationwide



Ignition Interlocks: 2006 Mandatory .08 Conviction Mandatery with a BAC of at least .13. Mandatory with Repeat Conviction Mandatory 38 Upon Reinstatement Ne Interleck Law at All Discretionary (03/04) New Merdoo (06/05) Oregon(3) All other states (4) Alabama Weshington. South Dekota Kenses Texas New Hampshire Vermont Maine Haweii.





It's not just studies

Arizona: 45 percent
New Mexico: 40 percent
Louisiana: 36 percent
West Virginia: 35 percent

Oregon: 30 percent
Alaska: 28 percent
Arkansas: 27 percent
Kansas: 23 percent
Hawaii: 23 percent
Utah: 22 percent
Colorado: 19 percent
Washington: 18 percent



All Offender States Increase/Decrease vs National

	State Drunk driving fatality change since law went into effect	National Drunk driving fatality change since law went into effect	Effective Date
Alaska	28.6% decrease	11.9% decrease	1/1/09
Arizona	43.2% decrease	23.5% decrease	9/1/07
Arkansas	15.9% decrease	11.9% decrease	4/1/09
Colorado	24.5% decrease	11.9% decrease	1/1/09
Connecticut	10% decrease	4.5% increase	1/1/12
Hawaii	15.7% increase	1.2% increase	1/1/11
Illinois	10.9% decrease	11.9% decrease	1/1/09
Kansas	26.9% decrease	1.2% increase	7/1/11
Louisiana	35.1% decrease	23.5% decrease	7/1/07
Maine	N/A	N/A	12/1/13
Missouri	N/A	N/A	3/1/14
Nebraska	28.4% increase	11.9% decrease	1/1/09
New Mexico	38.8% decrease	22.3% decrease	6/1/05
New York	7.6% increase	4.1% decrease	7/1/10
Oregon	42.7% decrease	20.6% decrease	1/1/08
Tennessee	N/A	N/A	7/1/13
Utah	30.7% decrease	11.9% decrease	7/1/09
Virginia	7.5% decrease	4.5% increase	7/1/12
Washington	20.8% decrease	11.9% decrease	1/1/09
West Virginia	33.1% decrease	20.6% decrease	7/1/08



High BAC States Increase/Decrease vs. National

	State Drunk driving fatality change since law went into effect	National drunk driving fatality change since law went into effect	Effective Date	Type of Law
Delaware	13.6% reduction	13.9% reduction	7/1/09	.15/Repeat
Florida	24% reduction	22.4% reduction	10/1/08	.15/Repeat
lowa	37.1% reduction	24.7% reduction	7/1/95	.10/Repeat
Maryland	8.4% reduction	.5% reduction	10/1/11	.15/Repeat
Michigan	4.7% increase	6.3% reduction	10/1/10	.17/Repeat
Minnesota	25.7% reduction	.5% reduction	7/1/11	.16/Repeat
Nevada	29.4% reduction	23% reduction	7/1/05	.18/Repeat
New Hampshire	No Change	25.3% reduction	7/1/07	.17/Repeat
New Jersey	No Change	6.3% reduction	1/15/10	.15/Repeat
North Carolina	11.8% reduction	25.3% reduction	12/1/07	.15/Repeat
Oklahoma	22% reduction	.5% reduction	11/1/11	.15/Repeat
Rhode Island	N/A	N/A	1/1/15	.15/Repeat
South Carolina	N/A	N/A	10/1/14	.15/Repeat
Texas	No Change	23% reduction	9/1/05	.15/Repeat
Wisconsin	14.8% reduction	6.3% reduction	7/1/10	.15/Repeat
Wyoming	61.5% reduction	13.9% reduction	7/1/09	.15/Repeat

States to Watch in 2015

- New Jersey
- Texas
- California
- Maryland
- Pennsylvania
- Kentucky
- Ohio
- Massachusetts



Congressional Approval of Interlocks

- MAP-21 (Highway Reauthorization Bill)
 - Congress and the Administration have now fully endorsed the use of ignition interlocks for all convicted drunk drivers
 - Incentive grant program for states that pass all offender interlock laws. Pot is \$20.8 million that DOT can divide up between states
 - Current proposal requires interlocks for 30 days in order to receive federal dollars. MADD would like to see at least 6 months
 - Ignition interlock programs are eligible for 405 funding
 - Section 164, federal repeat DUI offender program, was changed to allow states discretion in implementing their interlock program

©2011 Mothers Against Drunk Driving

INTERL					
INTERL				#. 573/A.75	
N. (2) R. (2) P. (2)	OCK IN	CENTIVE GI	RANT STATE BREAK	DOWN	
STATE/ JURISDICTION		INTERLOCK IVE GRANT DOLLARS*	STATE/ JURISDICTION	EDERAL INTERLO INCENTIVE GRA DOLLAR	et .
Alabama	5	348,746.85	Montana	\$ 159,353	28
Alaska	5	159,351.45	Nebraska	\$ 202,134	50
American Samoa	5	53,117.76	Nevada	\$ 173,256	
Arizona	5	377,432.50	New Hampshire	\$ 159,353	
Arkansas California		260,450.62 1.942.713.23	New Jersey New Mexico	\$ 455,786 \$ 181,015	
Colorado		343,608.58	New York	\$ 1,039,913.	
Connecticut		192145.62	North Carolina	\$ 573,972	
Delaware	- 1	159,353.28	North Dakota	\$ 159,353	
D.C.	5	159,353.28	Northern Mariana Islands	\$ 53,317	
Florida	5	1,022,178.13	Ohlo	\$ 688,093	.51
Georgia	5	605,425.36	Oklahoma	\$ 315,011	07
Guam	\$	53,117.76	Oregon	\$ 251,495	15
Hawali	\$	159,353.28	Pennsylvania	\$ 737,695	06
idaho	5	159,353.28	Puerto Rico	\$ 194,085	
Illinois	5	774,353.79	Rhode Island	\$ 159,353	
Indian Nations	5	424,94210	South Carolina	\$ 296,980	
Indiana Iowa	5	421,862.33 284,443.02	South Dakota Tennessee	\$ 159,353 \$ 413,280	
Kansas	5	308.325.21	Texas	\$ 1,555,648	
Kentucky	5	300,325.21	Utah	\$ 185,374	
Louisiana	s	286,556.85	Vermont	\$ 159,353	
Maine	5	159,353.28	Virgin Islands	\$ 53,317	76
Maryland	5	307,569.78	Virginia	\$ 463,536	26
Massachusetts	\$	348,326.97	Washington	\$ 416,167	94
Michigan	5	610,130,77	West Virginia	\$ 159,353	
Minnesota	5	419,434.23	Wisconsin	\$ 407,362	
Mississippi Missouri	5	231,530.71 442,506.50	Wyoming	\$ 159,353	28
*Out of \$21,247/05 ann			Source: ghsa.org/html/state.	info./novorame (4/12 h	

Parting Thoughts...

- The tide has now turned on interlocks, every highway safety group and segments of the alcohol industry now endorses all offender laws. AAA, NHTSA, GHSA, NTSB, MADD, Advocates, NSC, Safe Kids, IACP, NABCA, FAAR the U.S. Congress
- Interlocks are perceived, in the short term, as the way forward on drunk driving. None of the other countermeasures come close.
- Interlock usage has increased from 101,000 to 313,000 today



